Packing List

1 X Wifi Smartphone controlled switch module dc

characteristic

App timing function 8group timing at most once,repeat,delayed time revise,add,delect all times

ADD Unlimited device Control all device on 1 app Group manage available No limite to device quantity

Share your device to others Main ID can quick share device Multiplayer control same device

Introduction:

- 1 Working voltage: DC 5V
- 2 Maximum load: 10A
- 3 Working temperature: 0-60 centigrade
- 4 Controlled method: Smartphone APP + Manual Control
- 5 Transmission way: WIFI
- 6 Transmission Distance: As far as your phone be connected with internet
- 7 Channels: 4 Way
- 8 Size: 69*90*30mm


How to use it?

- 1 Download and install the software of "eWeLink" from APP store or Google play store.
- 2 Follow "eWeLink" instructions to register an account on it.
- 3 Log in your account of "eWeLink".


4 Keep pressing learning button on the switch for 5 seconds until you see the led light flash quickly. Then at the same time add device on software.

They will be matched automatically.

- 5 You can name your own device and control it only by yourself.
- 6 You can also share your device with your family or friends.



APP Download

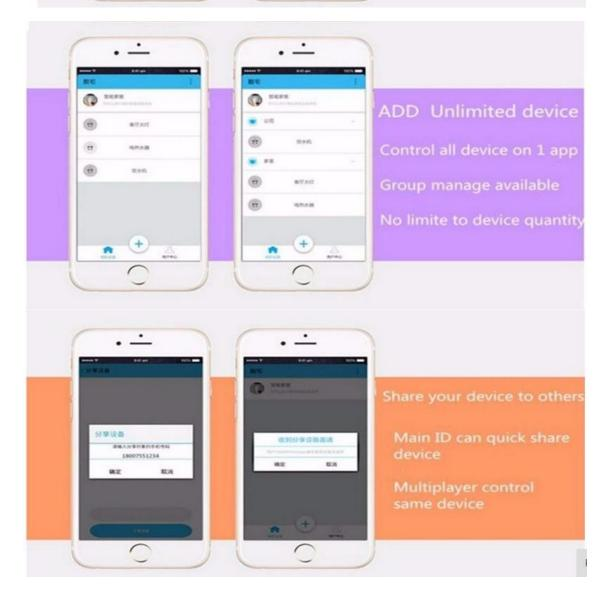


31

稳定

\$2.01

1



C